



SVAWALI_C005 02.12.2021

Illuminated selector switch, maintained, with 4-pole M12 connector



General Data	
Type reference	SVAWALI_C005
Description	Selector switch, 2 positions, maintained, with illumination option and M12 connector
Approvals	CE, cURus, ENEC10, VDE, UKCA
Contact type	1 NO
Degree of protection	IP65 (in the front); IP65 / IP67 (on the rear with plugged-in M12 connector)
Connection type	4-pole M12 connector (integrated), A coded
Contact material	AgNi
Max. storage temperature	-40°C 80°C
Max. operating temperature	-25°C 70°C
Mechanical life	30,000 switching cycles
Electrical life (rated load)	30,000 switching cycles at rated load
Contact resistance NO	< 50 mOhm (new state)
Bouncing time NO	< 10ms

Electrical data acc. to IEC/EN 60947-5-1 (VDE 0660 Sect. 200)

	alternate current	direct current
Utilisation category	AC15	DC13
Rated insulation voltage Ui	50 V	50 V
Rated operating voltage Ue	35 V	35 V
Rated operating current le	4 A	2 A
Breaking capacity		
Continuous thermal current	4 A	-

Tec	hnical	Data	- Lamp

Lamp socket	none, with integrated 3 mm LED white
Max. lamp voltage	30 V AC/DC
Max. lamp output	14 mA (at 24 V DC)





Additional data	
Mounting aperture	22.3 mm
Tightening torque (mounting nut)	1.5 1.9 Nm
Tightening torque (M12-connector)	max. 0.4 Nm
Mounting position	any
Standards	EN 60947-5-1, EN 61058-1
Material group	1
Overvoltage category	II
Pollution degree	2

Note

I = NO contact

- stainless steel front ring

Pin assignment: Pin 1 Pin 2 Pin 3 Pin 4 Type NO NO LED - LED + 1 NO + LED

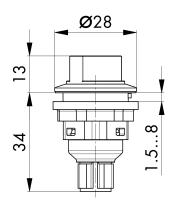
- Safety instructions / mounting instructions the connector must not be connected or disconnected under load
- the single connector pin may be loaded with max. 4 \mbox{A}

Test data a	Test data acc. to UL60947-5-1 / C22.2 No. 60947-5-1	
Rating	24 V DC 2 A general purpose	
Lamp rating	30 Vac/dc, 14 mA max	

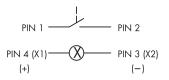




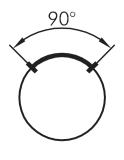


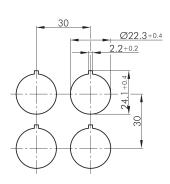












Legende:

I = Schaltstellung >= Federrückzug

Legend:
I = Switching position >= Spring return

Légende:
I = Position de contact >= Rappel par ressort